APPLIC	CATION		REVISION	REVISION		
NEXT ASSY	USED ON	LTR	DESCRIPTION	DATE	APPROVAL	
	1055270		RELEASED/EC8199-013		D. IRWIN	
	1055490	А	A SEE EC8966-225		D. IRWIN	
	1055491					
	1055492					

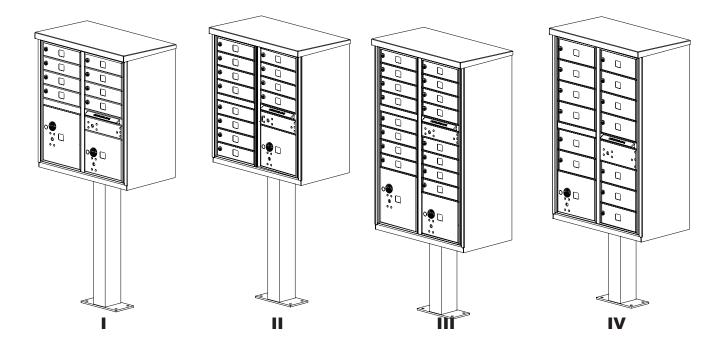
INSTALLATION MANUAL CBU TYPES I, II, III, AND IV

TABLE OF CONTENTS

DESCRIPTION	PAGE
CBU INFORMATION	2
SITE PREPARATION AND PEDESTAL INSTALLATION	3
SECURITY TOOL REQUIREMENTS	4
INSTALLATION OF AN ARROW LOCK	5
PARCEL ARROW LOCK INSTALLATION	7
PEDESTAL TO CBU INSTALLATION	9

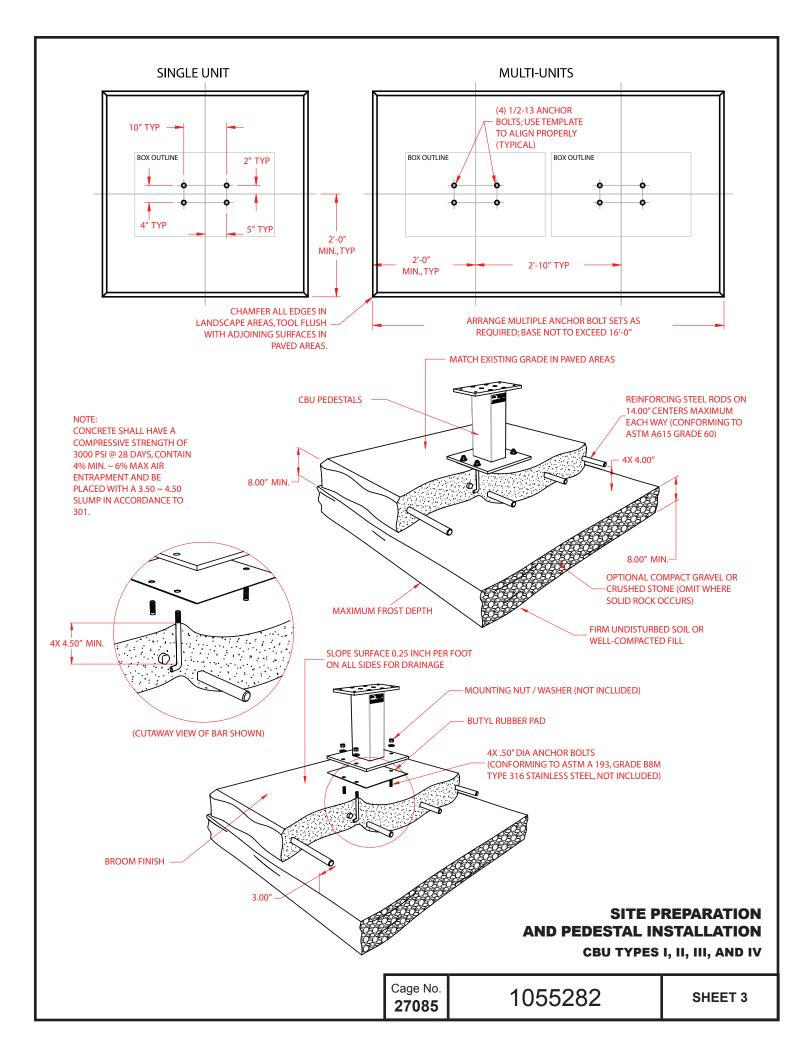
SIGNATURE		DATE		POSTAL SERV	
DRAWN BY	D. IRWIN	8/22/05			
CHECKED BY	M. SPEARS	8/23/05	INSTALLATION MANUAL		
APPROVED BY	G. TARBOX	8/24/05	TYPES I, II, III & IV,		
PROJECT ENGINEER	D. IRWIN	8/25/05	CBUs		
NOT TO BE USED FOR MANUFACTURE UNLESS APPROVED FOR THE US POSTAL SERVICE.					
FOR THE UNITED STA	ATES POSTAL SERVICE	8/26/05	Cage No. 27085	1055282	SHEET 1 OF 10

® 2005 United States Postal Service



TYPE I	TYPE II	TYPE III	TYPE IV
62″	62″	62″	62″
17-7/8″	17-7/8″	17-7/8″	17-7/8″
30-1/2"	30-1/2″	30-1/2″	30-1/2″
107 LBS	111 LBS	147 LBS	137 LBS
125 LBS	129 LBS	162 LBS	152 LBS
8	12	16	13
2	1	2	1
10", 13"	10″	10", 13"	10″
	62" 17-7/8" 30-1/2" 107 LBS 107 LBS 125 LBS 8 2 2	62" 62" 17-7/8" 17-7/8" 30-1/2" 30-1/2" 107 LBS 111 LBS 125 LBS 129 LBS 8 12 2 1 2 1	62" 62" 62" 17-7/8" 17-7/8" 17-7/8" 17-7/8" 17-7/8" 17-7/8" 30-1/2" 30-1/2" 30-1/2" 107 LBS 111 LBS 147 LBS 125 LBS 129 LBS 162 LBS 8 12 16 2 1 2 2 1 2

Cage No. 27085	1055282	SHEET 2



IMPORTANT NOTICE FOR USPS INSTALLERS CBU TYPES I, II, III, AND IV

INSTALLER MUST ORDER McGARD SCREW DRIVER (USPS - MAIL EQUIPMENT SHOP PART NUMBER 110050) TO INSTALL AND SERVICE THE PARCEL ARROW LOCK COVER

IF THE McGARD SCREW DRIVER MES NO. 110050 NEEDS TO BE ORDERED

IT MAY BE ORDERED BY FAXING AN "OFF CATALOG" eBUY REQUEST TO:

USPS MAIL EQUIPMENT SHOP FAX NO. (202) 281-2643



Cage No. 1055282	SHEET 4
------------------	---------

INSTALLATION OF AN ARROW LOCK CBU TYPES I, II, III, AND IV



REMOVE FIVE (5) 10-32 STAINLESS STEEL LOCK NUTS W/ NYLON INSERT, AS WELL AS 1055372 LOCK SUPPORT PLATE (DISPOSE OF PLASTIC SHIPPING SPACER).

PLACE ARROW LOCK INTO 1055290 ARROW LOCK SECURITY BRACKET AND POSITION ON DOOR.

REPLACE ONE (1) 86091 10-32 STAINLESS STEEL LOCK NUT W/ NYLON INSERT IN THE REAR POSITION TO SECURE ARROW LOCK SECURITY BRACKET.

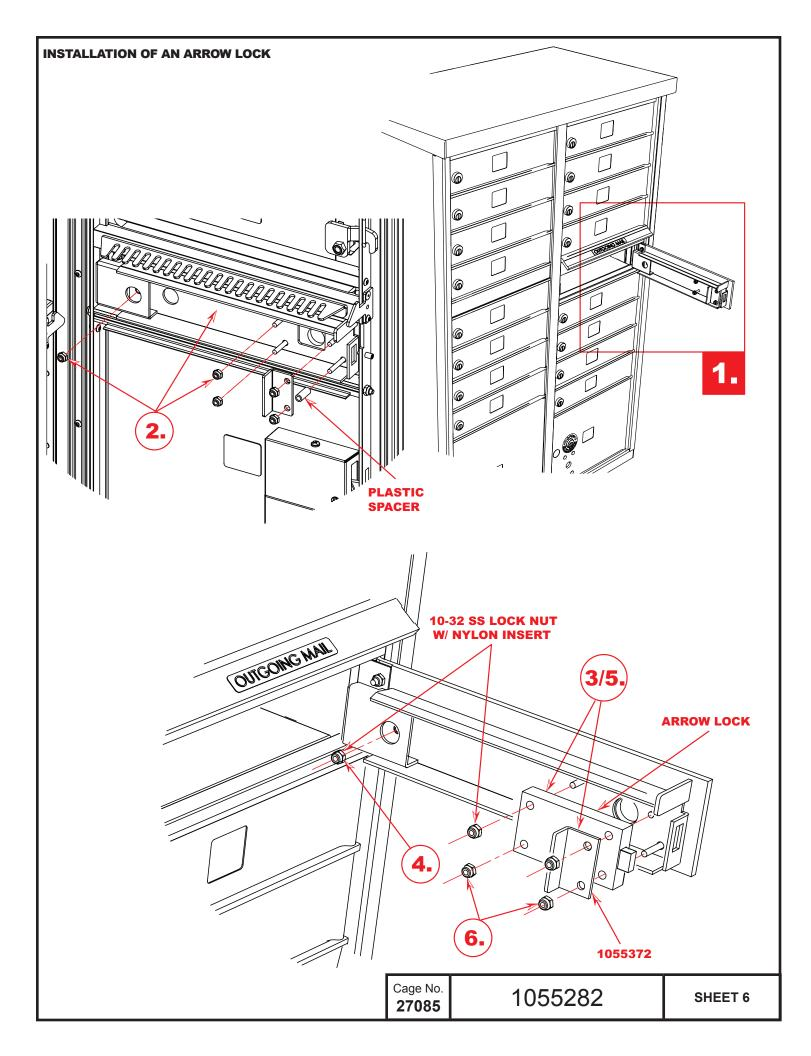


INSTALL 1055372 LOCK SUPPORT PLATE AS SHOWN



REPLACE FOUR (4) 10-32 STAINLESS **5** STEEL LOCK NUTS W/NYLON INSERT. TORQUE 25 TO 30 INCH-POUNDS.

	Cage No. 27085		1055282	SHEET 5
	1055290 ARROW LOCK		ARROW LOCK SECURI	TY BRACKET
			ARROW LOCK	
		372 L	LOCK SUPPORT PLATE	
3/8" SOCKET WRENCH		V	W/ NYLON INSERT	
REQUIRED TOOLS		1	0-32 STAINLESS STEE	L LOCK NUT
	PAF	T #	DESCRIPTIC	DN

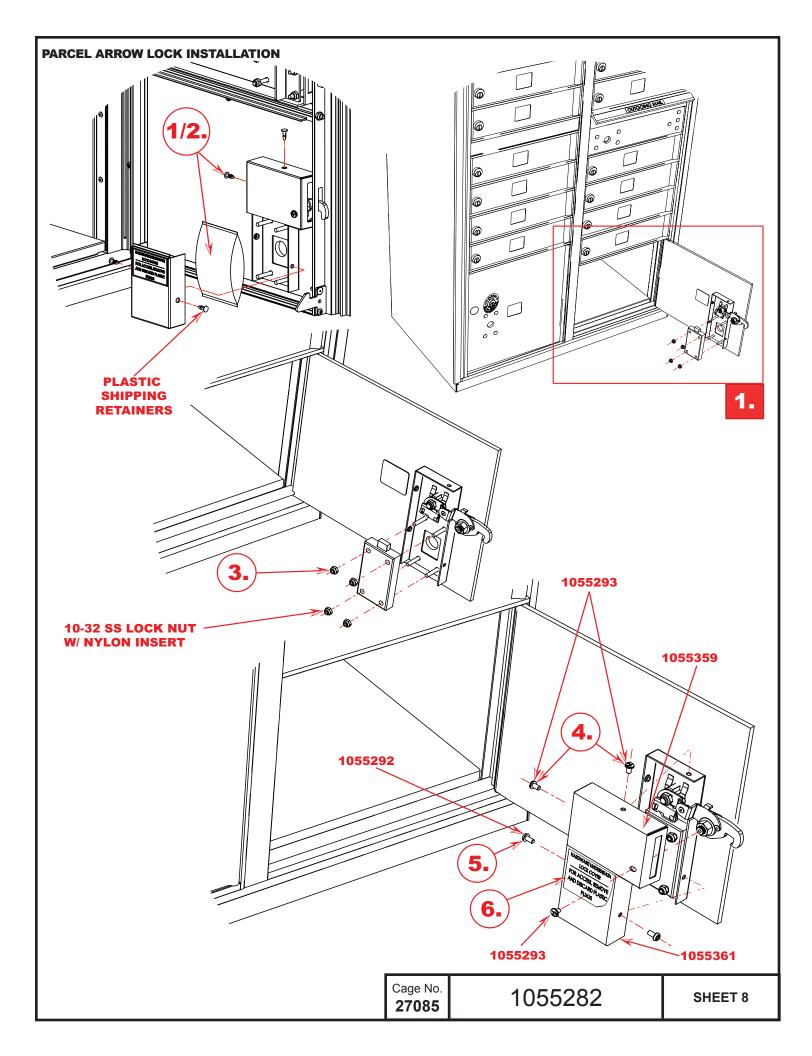


PARCEL ARROW LOCK INSTALLATION CBU TYPES I, II, III AND IV

OPEN PARCEL DOOR, REMOVE AND DISCARD FOUR (4) PLASTIC SHIPPING **RETAINERS (TWO ON LATCHING** ASSEMBLY COVER AND TWO ON ARROW LOCK COVER). REMOVE PLASTIC BAG OF FASTENERS (IT CONTAINS ALL FASTENERS NECESSARY TO INSTALL POSTAL LOCK ON ONE PARCEL DOOR). INSTALL ARROW LOCK AS SHOWN AND SECURE WITH FOUR (4) 10-32 STAINLESS STEEL LOCK NUTS W/ NYLON INSERT. TORQUE 25 TO 30 INCH-POUNDS. INSTALL 1055359 LATCHING ASSEMBLY COVER USING THREE (3) 1055293 10-32 X .375 UNF-2A 18-8 SS PASSIVATED 1-WAY TAMPER PROOF FASTENERS. INSTALL 1055361 ARROW LOCK COVER USING TWO (2) 1055292 10-32 X .312 UNF-2A 18-8 SS PASSIVATED MCGARD FASTENERS. REMOVE LABEL FROM COVER. 6 PART # **DESCRIPTION**

	Cage No.	4055000	
		ARROW LOCK	
PLIERS	1055361	ARROW LOCK COVER	
3/8" SOCKET WRENCH	1055359	LATCHING ASSEMBLY	COVER
USPS PROPRIETARY MCGARD TOOL		W/ NYLON INSERT	
FLAT SCREWDRIVER		10-32 STAINLESS STEE	L LOCK NUT
REQUIRED TOOLS		PASSIVATED 1-WAY TA	MPER PROOF
	1055293	10-32 X .375 UNF-2A 18-	8 SS
		PASSIVATED MCGARD	
	1055292	10-32 x .312 UNF-2A 18-8	3 SS

	age No. 7 085	1055282	SHEET 7
--	-------------------------	---------	---------



PEDESTAL TO CBU INSTALLATION CBU TYPES I, II, III AND IV



REMOVE LEFT AND RIGHT SIDE 1055344 FLOATING SHELVES, EXPOSING MOUNTING HOLES.



PLACE UNIT ON PEDESTAL.



FROM UNDERNEATH UNIT, INSERT FOUR (4) 3/8-16 X 1.25 STAINLESS STEEL CÁRRIAGE BOLTS UPWARD.

FROM INSIDE LOWEST COMPARTMENTS, ADD FOUR (4) 3/8" X .688 OD STAINLESS STEEL LOCK WASHERS AND TIGHTEN FOUR (4) 3/8-16 STAINLESS STEEL PASSIVATED HEX NUTS. TORQUE TO 22 FOOT-POUNDS.



REPLACE LEFT AND RIGHT SIDE 1055344 FLOATING SHELVES.

	PA	RT #	DESCRIPTIC	ON
			3/8-16 STAINLESS STEP ATED HEX NUT	EL PASSIV-
REQUIRED TOOLS			3/8-16 X 1.25 STAINLES CARRIAGE BOLT	S STEEL
9/16" SOCKET WRENCH		5344	FLOATING SHELF	
			PEDESTAL FOR TYPE I, II	
		5280	PEDESTAL FOR TYPE III, IV	
			3/8" X .688 OD STAINLE LOCK WASHER	ESS STEEL
	Cage No. 27085		1055282	SHEET 9

